



# 

# 2019

Stroke & Coat®

Foundations®

Elements™

Jungle Gems™

Stoneware

Fundamentals™

...more!



# **America's Finest Colors**

since 1954













We are happy to present our 2019 Color Guide, featuring our vast assortment of finishes for your ceramics and craft creations.

Ceramics is a wonderful combination of art and science. It can be a marvelous adventure or an epic disaster. Our team of professionally trained ceramic and chemical engineers and artists oversee our product development, quality control standards and manufacturing processes to insure our users receive the best we have to offer. We are committed to producing the highest quality product possible and strive for consistency and dependability. Ceramics isn't just our job—it's what we went to school for, it's what we do in our free time, and it's the art form we admire above all else.

Along with our commitment to product quality, we offer inspiration, education and technical service to our consumers.

- Inspiration. Our staff of artists create projects, techniques and imaginative uses of glaze to inspire or spark an idea for artists of all ages and abilities to implement in their own work.
- Education. We serve a passionate community of educators, hobbyists, students, studios, and professionals. Our website and collateral feature a great deal of product information and best practices for all markets. We also conduct workshops and have a growing collection of videos for our visual learners.
- Technical Service. We have specialists available to speak with you personally to answer questions, diagnose problems or make suggestions. They are supported by our ceramic engineering staff who are always available for consulting.

We hope our color guide ignites your creativity. Mayco - America's Finest Colors since 1954.

Creatively Yours,

The Mayco Team



Make it Colorful Make it Fun Make it Mayco

#### **ICONS**



Products bearing the AP seal of the Art & Creative Materials Institute, Inc. (ACMI) are certified non-toxic and safe for use by all ages.



Products bearing the CL seal of the ACMI contain toxic or hazardous ingredient(s), but can be used safely according to label directions. Not intended for use Pre-K- Grade 6.



Products bearing the Certified Non-Toxic seal have been reviewed by a toxicologist & deemed to have no health risk associated with the proper use of the product



Glazes identified with the Dinnerware Safe icon indicates the fired glaze meets the FDA guidelines for food safe and is suitable for use on dinnerware.



Glazes identified with this version of the Dinnerware Safe icon are NOT safe for use on dinnerware.



Glazes identified with this version of the Dinnerware Safe icon are safe for use on dinnerware after a clear glaze is applied and fired.

## TABLE of CONTENTS

Stroke & Coat®	3-7
Speckled Stroke & Coat®, Class Packs	8-9
Foundations® - Opaque	10-11
Foundations® - Sheers & Matte	12
Jungle Gems™ Crystal Glazes	14-18
Elements™	20-21
Pottery Cascade™	21
Classic Crackle™, Cobblestone™	22
Designer Liner	23
Snowfall, Sculpting Medium, Wax Resist	24
Mayco Low-Fire Clear Glazes	25
Fundamentals™ Underglaze	27-28
Astro Gems™, Raku Glazes	29
Stoneware Glazes	31-41
Classics	33-34
Matte	35-36
Crystals	37
Clear	38
Flux	39
Wash	40
Glaze Combinations	41

Softees® Acrylics, Dazzling Metallics™ Softees® Pearls

Magic Metallics™, Non-Fired Accessories

Mid-Range Firing Guide, Reference

42

43

44-46



Explore the Versatility of "The Wonder Glaze"



The Classroom

Perfect for The Studio

The Potter & The Fine Artist



What You See is What you Get









#### Famous No Fail Reds!

# Heavy Pigmented



Stroke & Coat® red hues are the best on the market!











# Glossy without clear glaze





Stroke & Coat® can be applied to bisque or leather-hard clay

# More time for creativity





# MIX YOUR OWN COLORS

Stroke & Coat® glazes are intermixable - create custom colors for specialized designs. A perfect tool for the art educator to teach color theory or create a wide palette with just a few colors.



# Unlimited decorating techniques





Thin with
water to create
a "wash" or
water-color
style of design







Easily blends to seamless gradation



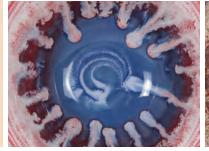
# **BROAD FIRING RANGE**

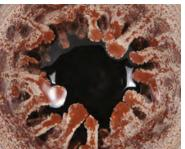
Many Stroke & Coat® glazes perform well at mid-range (cone 5/6) and higher temperature (cone 9/10). We recommend testing prior to use. Cone 6 performance is noted on each color's label



Layer Stroke & Coat® color when applying or use in combination with other glazes, such as Foundations®, Jungle Gems™, Flux, or Cobblestones.

Stroke & Coat® featured with SW-401 Light Flux to cone 6





#### Speckled Stroke & Coat® and Stroke & Coat® Accents



Speckled Jaded



SP-237 Speckled Ivory Tower



SP-277 Speckled Glo-Worm



SP-288 Speckled Tu Tu Tango



SP-206 Speckled Sunkissed



SP-275 Speckled Orange-A-Peel



Speckled Hot Tamale



Speckled Pink-A-Boo



Speckled Pink-A-Dot



Speckled Purple Haze



Speckled Grapel



Speckled My Blue Heaven



SP-211 Speckled Blue Yonder



SP-231 Speckled The Blues



SP-212 Speckled Moody Blue



SP-210 Speckled Teal Next Time



SP-227 Speckled Sour Apple



SP-226 Speckled Green Thumb



Speckled Stroke & Coat® feature small specks of color added to the base glaze in the Stroke & Coat® line.



SP-254 Speckled Vanilla Dip



SP-260 Speckled Silver Lining



Speckled Tuxedo



SP-216 Speckled Cotton Tail



Performing just as their counterparts, the specks provide a fun visual interest







Stroke & Coat® Accents

A dimensional glaze used to create raised designs such as outlines, dots, squiggles, etc.

#### Stroke & Coat® and Speckled Stroke & Coat® Class Packs

# CLASS PACKS!

Mayco Stroke & Coat® glazes are available in assortments that include our most popular colors.





#### STROKE & COAT° KIT 1

**SC-KIT1** 12 - 2 oz squeeze bottles of the following colors. **SC-KT1P** 12 pint bottles of the following colors.



SC-16 Cotton Tail SC-6 Sunkissed

SC-18 Rosey Posey SC-13 Grapel

SC-26 Green Thumb SC-36 Irish Luck

SC-75 Orange-A-Peel SC-74 Hot Tamale

SC-11 Blue Yonder SC-12 Moody Blue SC-14 Java Bean

SC-15 Tuxedo

#### **STROKE & COAT° KIT 3**

**SC-KIT3** 12 - 2 oz squeeze bottles of the following colors. **SC-KT3P** 12 pint bottles of the following colors.



SC-16 Cotton Tail SC-6 Sunkissed

SC-1 Pink-A-Boo SC-3 Wine About It SC-27 Sour Apple SC-36 Irish Luck

SC-23 Jack O'Lantern SC-31 The Blues SC-73 Candy Apple Red SC-12 Moody Blue SC-48 Camel Back

SC-15 Tuxedo

#### STROKE & COAT° KIT 2

**SC-KIT2** 12 - 2 oz squeeze bottles of the following colors. **SC-KT2P** 12 pint bottles of the following colors.



SC-16 Cotton Tail SC-24 Dandelion

SC-1 Pink-A-Boo SC-17 Cheeky Pinky SC-3 Wine About It

SC-30 Blue Dawn SC-28 Blue Isle

SC-10 Teal Next Time

SC-8 Just Froggy SC-20 Cashew Later

SC-25 Crackerjack Brown

SC-15 Tuxedo

#### **SPECKLED STROKE & COAT®KIT-**

a collection of speckled versions of the most popular colors.

**SP-KIT2** 12 - 2 oz squeeze bottles of the following colors. **SR-KT2P** 12 pint bottles of the following colors.



SP-216 Speckled Cotton Tail

SP-206 Speckled Sunkissed SP-245 Speckled My Blue Heaven SP-211 Speckled Blue Yonder

SP-212 Speckled Moody Blue SP-213 Speckled Grapel SP-270 Speckled Pink-A-Dot

SP-274 Speckled Hot Tamale

SP-227 Speckled Sour Apple SP-226 Speckled Green Thumb SP-254, Speckled Vanilla Dip SP-215 Speckled Tuxedo.

#### Great choice for the classroom or studio.

Stroke & Coats® has the versatility that artists of all ages want!

Value priced packs are available in 2 oz and pints.

#### Teacher tested





Student Approved!

# Foundations<sup>®</sup>

Opaque

Sheer

Matte



Available in a wide assortment of colors, opacities, an textures. They easily serve as the "foundation" for any project.

Stable & Nonmoving for Design Work





Using Foundations®
on clay or bisque is
a walk in the park.
Quickly and easily apply
Foundations® for all over
coverage or painterly
design techniques.

## Foundations® Opaque



## Fundamental & Functional



Dries quickly for same day firing









#### Foundations® Opaque



# **INTERMIXABLE!**

Create a custom color for specialized designs or extend your palette with just a few colors.

# CLASS PACKS/KITS Foundations® KIT FN-KIT3 Contains 12 - 4 oz jars, one each of the following colors. FN-KT3P Contains 12 pint bottles, one each of the following colors. FN-001 White FN-002 Yellow FN-017 Purple FN-003 Orange FN-018 Bright Blue FN-004 Red FN-019 Dark Blue FN-009 Black FN-009 Black



CONE **06 - 6**(998°C - 1285°C)
(1828°T - 2232°F)
(1828°T - 2232°F)
(1828°T - 2232°F)
(1828°T - 2232°F)



Can be applied to bisque or leather-hard clay



# Foundations® Sheer





**CONE 06 - 6**(998°C - 1285°C)
(1828°F - 2232°F)



Soft & translucent. Add a tint of color to your work, allowing surface textures or design to show through.





FN-221 Milk Glass White



FN-203 Dry Champagne



FN-206 Lemon Ice



FN-207 Orange Slice



FN-230 Poppy



FN-209 Floral Pink



FN-223 Amethyst



FN-208 Crystal Coral



FN-211 Sheer Blue



FN-212 Blue Diamond



FN-213 Saffire Blue



FN-224 Key Lime



FN-216 Sea Glass



FN-231 Clearly Jade



FN-214 Pastel Jade



FN-201 Golden Clear



FN-202 Yadro



FN-204 Mudpuddle Brown



FN-205 Saddle Tan



FN-220 Sooty Grey



FN-229 Iced Mocha

# **Foundations**®

Matte





CONE **05 - 06** (998°C - 1285°C) (1828°F - 2232°F)



# Opaque, matte finish. Use Stroke & Coat® in design over Foundations® Matte to create contrast.



FN-301 Marshmallow White



Ivory Cream




FN-304 Black Velvet

# Jungle Gems Crystal Glaze

Unleash Your Creativity!





Crystals bloom in the kiln and transform the glaze into a unique & beautiful surface for decorative ware.

For Artists of All Ages




Art in a Jar

Crystal glazes can be fired to higher temperatures for very interesting results.




















Design with glaze combinations by layering with Stroke & Coat®, Foundations® or Cobblestone

Standalone for stunning effects

#### Accent to your design






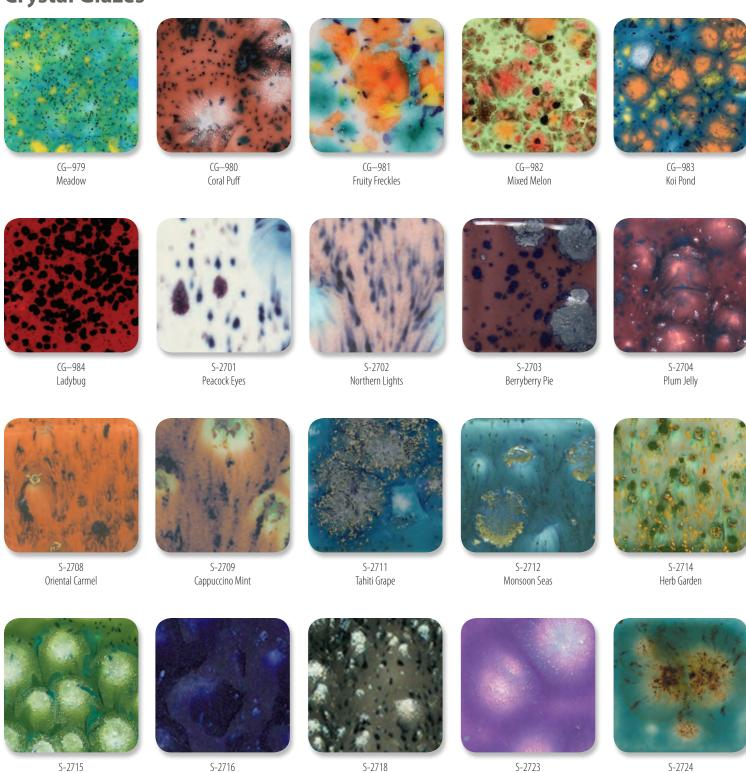


#### TIP:

Redistribution of crystals may be required during final coat. Where the individual crystals reside is where they will burst into colors during firing.



TIP: Store upside down with lid on securely to aid in the mixing of the crystals





Celestial Blue

Spotted Kiwi

To make your crystal glazes go further, base coat ware with a complimentary Foundation® color

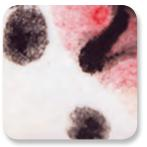
Grape Divine

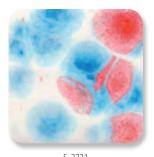
Lotus Blossom

Cosmic Black



S-2725 S-2726






Safari

S-2726 Cheetah

S-2727 Poppy Fields

S-2729 Citrus Splash

S-2731 Kaboom



CG-707 Woodland Fantasy



CG-713 Peacock Green




CG-973 Alligator



\*CG-707 Woodland Fantasy, CG-713 Peacock Green are considered health caution due to soluble Copper in the formulation. CG-973 Alligator is considered health caution due to Barium in the formulation.

## CLASS PACKS/KITS

#### Jungle Gems™ Crystal Glazes Kit



CG-785 Royal Fantasy CG-974 Bloomin' Blue CG-717 Pistachio CG-718 Blue Caprice


CG-753 Sassy Orange CG-756 Firecracker CG-962 Blue Azure CG-780 Mystic Jade

CG–964 Kaleidoscope CG–798 Black Iris CG–965 Mocha Marble CG–970 Masquerade.



#### **Crystalites™ Kit**

**S2-KIT2** Contains 12 – 4 oz jars, one each of the following colors. **S2-KT2P** Contains 12 – Pints, one each of the following colors.



S-2701 Peacock Eyes S-2702 Northern Lights S-2704 Plum Jelly S-2708 Oriental Carmel

S-2709 Cappuccino Mint S-2711 Tahiti Grape S-2712 Monsoon Seas S-2714 Herb Garden

S-2715 Spotted Kiwi S-2724 Lotus Blossum S-2727 Poppy fields S-2729 Citrus Splash

Value priced packs available in 4 oz and pint sizes



Jungle Gems™ Class Packs contain a collection of the most popular colors of our crystal-infused gloss glazes









# Elements





Inspired
by nature
Elements™
and Element
Chunkies™
produce lush,
organic, and
earthy hues.



Designed to simulate the aesthetic, movement, & interest of mid and high fire glazes at cone 06/05.

# AVAILABLE SIZES 4 oz jar 16 oz wide mouth pint FN.219 Lustes Green ELITE Moutside Later Available Later



Use Elements™ to create designs with layering and glaze combinations.

#### Elements™



unique look.

#### Elements™



EL-106 Tidal Pool



EL-113 Spanish Moss



EL-117 Waterfall



EL-119 Burnished Steel



EL-120 Black Ice



EL-122 Malachite



EL-123 Patina



EL-124 Stormy Blue



EL-136 Lapis Lagoon



EL-137 Black Adventurine



EL—135 Rare Earth



EL—140 Toasted Almond



EL—141 Aged Bronze



EL-205 Jade Pebble



EL-208 Moss Creek



Aztec Jade



FN-217 Evergreen Fir



FN-218 Green Sapphire



FN-219 Lustre Green

**Pottery Cascades** 

## CLASS PACKS/KITS

# Our Elements™ glazes kit

**EL-KIT2** Contains 12 – 4 oz jars **EL-KT2P** Contains 12 – Pints



EL-103 Sea Spray EL-119 Burnished Steel EL-120 Black Ice EL-121 Copper Adventurine

Colors within this border are rated

CL Health Caution.

EL-122 Malachite EL-123 Patina EL-124 Stormy Blue

EL-130 Sea Green EL-132 Rust Red EL-133 Autumn EL-134 Mirror Blue

PC-601 Clear Cascade



PC-602 White Cascade

Pottery Cascades are moving, flowing glazes, commonly used under or over other glazes to create reactions.

1-2 coats can be applied

randomly or uniformly brushed or dabbed on with a sponge.

#### **Specialty Glazes**

#### **Classic Crackles™**











CC-102 White

Green Tea

CC-108 China Sea

Certified AP Non Toxic, available on 4 oz and pint sizes.



A low-fire glaze, Classic Crackles™ are designed to create crackle patterns during the firing process, traditionally used to create a vintage or antique appeal.

TIP: After firing to cone 06/05, wipe an acrylic or ink over the ware and wipe off, allowing the ink to highlight the cracking effects.



#### **Cobblestone**







SG-202 White Cobblestone

Black Cobblestone over white base glaze

SG-201



During the firing process, a shattered pattern of raised, irregular chips emerge with the underlying glaze appearing in the cracks







Create a textured "cobbled" surface by applying Cobblestone over another glaze and fire to cone 06-6.

To create a colorful textural effect, brush 1 coat of Stroke & Coat® glaze of choice over SG-202 White Cobblestone and fire.



#### **Specialty Glazes**

# Designer Liner



For line work or brushing

Create fine or extra bold line work in elaborate illustrations





Black

"le"



% [ ] SG-404





SG-4 Whi

SG-403 Red

SG-404 Blue

SG-405 Green

SG-406 Brown

"Se

SG-407 Yellow



SG-408 SG-409 Orange Bright Green



SG-410 Bright Blue



SG-411 Purple

## Lettering & Calligraphy

The included metal tip allows for smooth & easy writing



Brush apply to simulate a watercolor or ink wash effect

# CLASS PACKS/KITS

# **Designer Liner kit CLASS PACK**

**DL-KIT3** contains 6 - 1.25 oz bottles of the best selling Designer Liner colors.













SG-401 Black SG-402 White

SG-403 Red SG-404 Blue

SG-406 Brown SG-409 Bright Green

## Rich Pigment









#### **Specialty Glazes**





Snowfall

#### **Snowfall SG-302**

A low-fire, dimensional glaze that creates a white, textured surface.

Mimicking the appearance of snow, it can also be used as a textured glaze to add design to work.







Certified AP Non Toxic, available in 4 oz and pint sizes.

#### **Sculpting Medium** SG-501

A low-fire, dimensional glaze that produces a white, raised surface. Use a sponge, detail bottle, palette knife, or stencil, to apply Sculpting Medium.



Create unique effects and texture to your work using Sculpting Medium with Mayco Designer Stencils. Layer glazes on top for colorful, stunning effects.



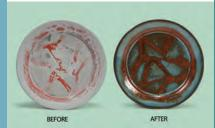


#### Wax Resist AC-302

A wax coating that repels glaze. Protect previous design work or use to enhance organic design. Burns off during firing.



Available in 2 oz, wide-mouth pint jar and gallon sizes.



#### Clay Mender AC-306

Clay based additive that can be used to repair greenware or bisque surface details.

#### Kiln Wash AC-001

Kiln Wash protects your kiln shelves from dripping glaze and repairs damaged shelves of divots and dings. Does not crack or peel during firing.

#### **Low-Fire Clear Glazes**


## Speckta-Clear

Speckta-Clear
functions as
high-gloss clear
glaze with the added
surprise of specks!
With only one coat
on a glazed
background,
Speckta-Clear
provides a pleasing
compliment or
contrast of shiny
and colorful specks.


#### Clear glaze with specks!



Star Dust \* Over SC-76 Cara-Bein Blue



Celebration
\*Over SC-55 Yella Bout It and unglazed bisque



Designed to be used in low fire, these clear glazes can be used for all over coverage or in design with Stroke & Coat®, Foundations®, Fundamentals™, and other Mayco glazes.

How is that for a creative spark?

## Low-Fire Clear Glazes

## CLEAR ONE NT-CLR/3

Clear
Dipping Glaze

Food Safe.

#### NT-CLR Clear One Dipping Glaze

Fast drying and has a gloss finish. Compatible with Chrome tin. Certified AP Non-Toxic and Food safe.

3 gallon pail.



Food Safe

#### S-2000 Crystal Clear Dipping Glaze

Ideal for large quantities of pieces. Certified AP Non-Toxic. Food safe and luster compatible.

1 gallon & 3 gallon pail.



#### **NT-BR Clear One Brushing**

Fast drying and has a gloss finish.

Compatible with Chrome tin.

Certified AP Non-Toxic and Food safe.

4oz, pints and gallon.



#### S-2101 Crystal Clear Brushing

Smooth, clear and glossy finish. Certified AP Non-Toxic. Food safe and luster compatible.

4oz, pints, gallons, & 3 gallon pail.



#### **C-300 Matte Transparent Glaze**

Matte sheen at cone 06. Will turn glossy at higher temps. Certified AP Non-Toxic. Food safe and luster compatible.

4oz, pint and gallon.

# **FUNDAMENTALS**<sup>TM</sup>

Underglaze ~~~



Fundamentals™
Underglaze was
the first product
line our company
produced in 1954.

Blendable and Intermixable

All over coverage or in design



Apply directly to clay or bisque






Fundamentals™
Underglaze
naturally fire to a
matte finish. Add
clear glaze for
a gloss finish.




# AVAILABLE SIZES 2 oz jar 16 oz wide mouth pint Gallons (Jet Black & China White) Mayco FUNDAMENTALS Underglaze Les 1664 Vide 277 Red Cores Light Transport Light Transpor

#### Fundamentals™





Fires from cone 05 to 10.
Vibrant colors at higher temperatures.



#### Fundamentals™



UG-1 Kings Blue



UG-219 Marine Blue



UG-82 Tucson Turquoise



UG-209 Jade



UG-91 True Teal



UG-68 Apple Green



UG-218 Pear Green



UG-22 Spring Green



UG-90 Green Mist



UG-21 Leaf Green



UG-210 Forest Green



UG-220 Sage



UG-32 Cocoa



UG-30 Sand



UG-57 Spice Brown



UG-213 Cinnamon



UG-31 Chocolate



UG-221 Cement



UG-34 Chestnut Brown



UG-53 Silver Grey



UG-198 Dark Grey



UG-50 Jet Black



Non-Toxic.
Dinnerware safe
when clear
glaze is applied

# CLASS PACKS/KITS

**UG-KIT1** Contains 12 – 2 oz jars, one of each of the following colors. **UG-KIT1P** Contains 12 – Pints jars, one of each of the following colors.



UG-51 China White UG-46 Bright Yellow UG-204 Orange UG-206 Fire Engine Red

UG-208 Dragon Red UG-87 Regal Purple UG-97 Bright Blue UG-1 Kings Blue

UG-68 Apple Green UG-21 Leaf Green UG-31 Chocolate UG-50 Jet Black




#### Astro Gems™ & Raku

Astro Gems<sup>™</sup>









Astro Gems™ are an underglazebased textural glaze that contains tiny crystals.

When fired, these crystals provide jewel-like spots on the matte surface of the glaze. Astro Gems™ can be applied to both greenware and bisque.







AS-513 Golden Sand



AS-512 Black Diamond

As surfaces may be difficult to properly clean if in contact with food, we recommend Astro Gems™ be used on decorative ware. If applied to greenware, fire to cone 04. If applied to bisque, fire to cone 06.

# **RAKU GLAZES**





## Designed for the mysterious raku process



RK-100 Black Metallic



RK-101 Copper Metallic



RK-103 White Crackle



RK-104 Red



RK-105 Copper Penny



RK-106 Peacock Matte



RK-107 Oil Slick



Using combustibles and varying firing methods to produce unique finishes.



Beautiful metallic lusters and crackle patterns

# STONEWARE GLAZES

Varied in color and finish with mattes and glossy bright colors, glazes breaking as well as complex float surfaces.



SW-173 Amber Quartz



Depth,
Sophistication,
&
Reliability

For artists working from mid-range to high fire temperatures







#### **New Stoneware Glazes**



SW-175 Rusted Iron



SW-176 Sandstone



SW-177 Raspberry Mist



SW-178 Fool's Gold

# STONEWARE TEXTURES



SW-403 White Mudcrack



SW-404 Black Mudcrack



SW-405 Light Magma



SW-406 Dark Magma

Introducing textures you can feel.







color's label for its personality characteristics



#### **New Stoneware Gloss**



The stable quality of these highly pigmented glazes make it ideal for design work and full opaque coverage at mid-range temperatures.



The choice of clay body, thickness, of application, firing process, and temperature will affect the fired results. We always recommend testing.

Incorporate and combine other Mayco products with Stoneware glazes.


Check each color's label for its personality characteristics.



#### **Stoneware Classic**

SW-211

Glacier Blue





SW-252

Blue Opal

Endless glaze combinations

SW-123

Sapphire

SW-101

Stoned Denim

SW-207

Chambray

#### **Stoneware Classic**













SW-108





Emerald















SW-203 Root Beer

SW-130 Copper Jade

SW-129 Copper Float

SW-132 Mirror Black


SW-133 Copper Ore



SW-209 Charcoal



Mayco Stoneware glazes are friendly to the user in application, layering and firing



Check each color's label for its personality characteristics

#### **Stoneware Matte**



SW-141 White Matte



Alabaster



SW-161 Yellow Matte



Lemon Meringue



SW-163 Soft Red Matte



SW-162 Pink Matte



SW-158 Lilac Matte



SW-136 Weathered Blue



SW-105 Frost Blue



SW-159 Blue Matte



SW-109 Capri Blue



SW-160 Chartreuse Matte



SW-135 Wintergreen



SW-164 Satin Patina



SW-172 Macadamia



Combining and layering Stoneware glazes with others in the palette can produce fantastic visual effects.



# Glaze Combinations



# **Stoneware Matte**



SW-124 Matte Maycoshino



SW-107 Dunes



SW-173 Amber Quartz



SW-145 Tea Dust



SW-174 Leather



SW-144 Lava Rock



SW-104 Black Walnut



SW-111 Wrought Iron



SW-137 Storm Gray



SW-142 Gray Matte



SW-140 Black Matte



SW-149 Crackle White


# Expand your creative possibilities in the studio.



matte finish at mid-range temperatures.



# **Stoneware Crystal**





Winter Wood







Blue Hydrangea

# Mid-Range Clear Glazes and Stoneware Clear

# Mid-Range Clear Glazes-



#### SW-001 Clear

Brilliant clear, smooth gloss finish. Apply to soft-fired bisque (cone 04-06) and fire to cone 5/6 or up to cone 10. Can also be applied to dry greenware for single firing.

Available in pints, gallons and dry.



#### SW-003 Crackle Matte Clear

Developed for mid-range firing temperatures, where a fine crackle pattern will develop with 3 coats. Fire to cone 5/6. Crackle pattern may not develop at higher cone 9/10 temperatures.

Available in pints, gallons and dry.



#### **SW-002 Matte Clear**

A satin matte finish at cone 5/6 and will perform up to cone 10 with a more satin, less matte finish. Perfect for layering techniques and slip or when Underglazes are used.

Available in pints, gallons and dry.



### **SW-004 Zinc-Free Clear**

A specialty clear glaze for use on glazes containing chrome-based pigments. Ensures a brilliant, smooth and crystal clear surface. Fire to cone 5/6.

Available in pints, gallons and dry.

# STONEWARE CLEAR



SW-001 Clear



SW-002 Matte Clear



SW-003 Crackle Matte Clear



Zinc-Free Clear

# **Value Packs**

#### **Stoneware Stars**

This collection of Stoneware glazes offers Mayco's top-selling colors for a broad spectrum of color shades and numerous glaze combination possibilities.

**SWKIT3** Contains 6 – pints of the following colors.



SW-119 Cinnabar SW-100 Blue Surf

SW-108 Green Tea SW-131 Birch

SW-101 Stoned Denim SW-106 Alabaster

### **Stoneware Crystal**

The Stoneware Crystal collection provides an assortment of Mayco's unique crystal glazes, designed to expand upon the surface with bursts of color where crystals lay. Use alone or in combination with other Stoneware glazes.

**SWKIT4** Contains 6 - pints of the following colors.



SW-115 Midnight Rain SW-116 Robin's Egg



SW-118 Sea Salt SW-146 Aurora Green



SW-147 Moonscape SW-148 Lime Shower

PRICE

# **Stoneware Flux**





Enhance movement & promote reactions for interesting effects.





\*SW-401 Light Flux

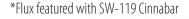


\*SW-402 Dark Flux

Mayco Flux is a flowing glaze intended for use with other Stoneware glazes. Apply 1-3 coats over or under uniformly brushed or randomly dabbed on with a sponge. Designed to fire to cone 5/6; can be fired to cone 9/10 in oxidation or reduction firings.



Available in Pints and 4 oz jars





SW-210 Emerald under SW-401 Light Flux



Eggplant under SW-401



SW-134 Light Flux



SW-130 Copper Jade under SW-401 Light Flux





SW-168 Coral Sands under SW-402 Dark Flux





SW-173 Amber Quartz under SW-402 Dark Flux





SW-167 Sand & Sea under SW-402 Dark Flux



# **Stoneware Wash**

Mayco's Stoneware Washes are a multi-purpose product with limitless possibilities.



Can be used
as stand-alone
techniques or with
any glaze from
low-fire (cone 06/05)
up to cone 10.

For all over coverage, brush on 1-2 coats



SW-301 Iron Wash



SW-302 Rutile Wash



SW-303 Manganese Wash



SW-304 Copper Wash



SW-305 Cobalt Wash



Available only in 4 oz jars.



Beautiful in oxidation or reduction and can expand the glaze palette for an artist or teacher




Our washes are metallic glaze colorants formulated for ease of use and versatility

# **Stoneware Glaze Combinations**




Cone 6 SW-177 Raspberry Mist over SW-100 Blue Surf



Cone 6 SW-507 Bright Green Gloss over SW-132 Mirror Black



Cone 6 SW-176 Sandstone over SW-165 Lavender Mist



Cone 10 SW-175 Rusted Iron over SW-107 Dunes



Cone 10 SW-502 Yellow Gloss over SW-104 Black Walnut




Cone 10 SW-508 Black Gloss over SW-117 Honeycomb



Visit us online to view our full Glaze Combo Library

Join us on Social media for updates, tips and inspiration!



# **Non-Fired Products**

# Softee® Acrylics

unique formula

Smooth and creamy. Perfect for ceramics and any craft surface! Opaque coverage can be achieved in one coat; two thin coats are recommended. Non-toxic.







SS-135 White

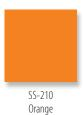
SS-45 Buttermilk

SS-247 Bright Yellow

SS-111 Brightest Yellow




SS-254













SS-28

Honey Toast



Golden Ochre








Rich Blue





Bright Green








Country Sage










Rich Peach

Turquoise











Accent Green









Orange Rust



Terra Cotta



SS-24 Chocolate Fudge

SS-212 Light Umber

SS-194 Medium Taupe

SS-234 Medium Mocha

SS-237 Dark Brown

SS-130 Medium Gray

SS-138 Flat Black











SS-112 White Metallic Pearl

SS-113 White Iridescent Pearl





SS-87 Emperor's Gold

SS-81 Shimmering Silver

# **Non-Fired Products**











MM-102 Copper Metallic

MM-103 Dark Bronze Metallic

MM-105 Gold Metallic







MM-106 Steel Metallic

6 MM-202 Ilic Green Patina

MM-305 Rapid Rust



# Magic Metallics™ Assortment MM-KIT1 Contains 6 – 2 oz. jars, of the following colors

MM-102 Copper Metallic MM-106 Steel Metallic MM-103 Dark Bronze Metallic MM-105 Gold Metallic MM-202 Green Patina MM-305 Rapid Rust

# **Non-Fired Accessories**

## » AC-501 Gloss Brush-On Sealer

Water based formula seals ceramics with a glossy finish. Use over acrylic stains.

#### » AC-502 Matte Brush-On Sealer

Water-base formula seals ceramics with a matte finish. Use over acrylic stains.

## » AC-527 Mending & Sculpting Paste

Mending and Sculpting paste is a water based texturing medium that can be added to virtually any water based acrylic. Use to mend cracks on non-fired finishes. Mending and Sculpting Paste can be used to create unique decorating finishes. Mix with Softees in a 1:1 ratio to add color. Use with cake decorating tools to create frosting like effects.

#### » AC-523 Non-Fired Snow

Non-Fired Snow is a water based acrylic used to create snow effects. It's tough, durable properties allow it to be applied to a fired glaze surface or over-top an acrylic finish. Tint Non-Fired Snow with Softees® Acrylics or Softees® Pearls. If a darker color is desired, apply Snow first and allow to dry. Apply top coat with desired color.



# **Mid-Range Firing Guide**

#### Mid-Range Firing Guide

Many Mayco glazes can be used at higher temperatures successfully. We have provided each color's performance under the following testing conditions: application of 3 coats of glaze on a stoneware buff body, fired to cone 6 (1222°C / 2232°F). We recommend testing under your conditions before using in your work. For more information on mid-range performance including surface characteristics, movement and recommended number of coats, visit our website at www.maycocolors.com.

SC-48 Camel Back

SC-51 Poo Bear

SC-50 Orange Ya Happy

SC-52 Toad-ily Green

SC-53 Purple Haze

SC-54 Vanilla Dip

SC-55 Yella Bout It

SC-58 501 Blues

SC-60 Silver Lining

SC-65 Peri-twinkle

SC-70 Pink-A-Dot

Strok	e & Coat®			
SC-1	Pink-A-Boo	Lightens		
SC-2	Melon-choly	Slightly darkens		
SC-3	Wine About It	Strongly lightens to a lavender		
SC-4	Salsa	Strongly lightens		
SC-5	Tiger Tail	Fades to a light olive green		
SC-6	Sunkissed	Slightly lightens		
SC-7	Leapin' Lizard	Slightly lightens		
SC-8	Just Froggy	No change		
SC-9	Jaded	Slightly lightens		
SC-10	Teal Next Time	No change		
SC-11	Blue Yonder	Slightly lightens		
SC-12	Moody Blue	Slightly lightens		
SC-13	Grapel	Lightens to a faded lavender		
SC-14	Java Bean	Lightens to a reddish-orange brown		
SC-15	Tuxedo	No change		
SC-16	Cotton Tail	No change		
SC-17	Cheeky Pinky	Fades to pale pink/white		
SC-18	Rosey Posey	Fades to a dull pink		
SC-20	Cashew Later	No change		
SC-22	Carrot Top	Fades to light melon		
SC-23	Jack O'Lantern	Slightly lightens		
SC-24	Dandelion	Lightens to a light dull yellow		
SC-25	Crackerjack Brown	Lightens to a slightly darker		
		red-orange brown		
SC-26	Green Thumb	Slightly lightens		
SC-27	Sour Apple	Slightly lightens to pale lime		
SC-28	Blue Isle	Slightly lightens		
SC-29	Blue Grass	No change		
SC-30	Blue Dawn	Lightens to a dull slate blue		
SC-31	The Blues	No change		
SC-32	Bluebeard	No change		
SC-33	Fruit of the Vine	Slightly Lightens		
SC-34	Down to Earth	No change		
SC-35	Gray Hare	Slightly darkens		
SC-36	Irish Luck	No change		
SC-37	Ivory Tower	Slightly lightens		
SC-39	Army Surplus	No change		
SC-40	Blueberry Hill	Changes to a dark lavender		
SC-41	Brown Cow	Slightly lightens		
SC-42	Butter Me Up	Slightly lightens		
SC-43	Lettuce Alone	Slightly lightens		
SC-45	My Blue Heaven	No change		
SC-46	Rawhide	Slightly lightens		

Lightens to a caramel brown

Fades to a greenish-yellow

Color drastically fades similar to an

Slightly lightens

Slightly lightens Lightens to a powder blue

Slightly lightens

Slightly lightens

No change

No change

No change

off white

SC-71	Purple-licious	Turns dark blue
SC-72	Grape Jelly	Turns dark blue
SC-73	Candy Apple Red	No change
SC-74	Hot Tamale	No change
SC-75	Orange-A-Peel	No change
SC-76	Cara-bein Blue	No change
SC-77	Glo-Worm	No change
SC-78	Lime Light	No change
SC-79	It's Sage	Slightly darkens
SC-80	Basketball	No change
SC-81	Cinnamon Stix	Slightly lightens to a dull red
SC-82	Tuscan Red	Slightly lightens to medium-dark red
SC-83	Tip Taupe	No change
SC-85	Orkid	Fades to light purple
SC-86	Old Lace	No change
SC-87	Ruby Slippers	Lightens to a dull neutral red
SC-88	Tu Tu Tango	No change
SC-89	Cutie Pie Coral	No change
SC-90	Elephant Ears	No change
SC-91	Seabreeze	No change
SC-92	Café Ole	Slightly lightens
SC-93	Honeydew List	No change
SC-94	Curry Around	No change
SC-95	Pinkie Swear	Drastically lightens
SC-96	Aqu-ward	Slightly lightens
SC-97	Cant-elope	No change
•	cled Stroke & Co	
SP-201		Slightly lightens
	Speckled Tiger Tail	Lightens to olive green

SP-201	Speckled Pink-A-Boo	Slightly lightens
SP-205	Speckled Tiger Tail	Lightens to olive green
SP-206	Speckled Sunkissed	Lightens to bright yellow
SP-209	Speckled Jaded	Slightly lightens
SP-210	Speckled Teal Next Time	Darkens to forest green
SP-211	Speckled Blue Yonder	Slightly lightens
SP-212	Speckled Moody Blue	No color change
SP-213	Speckled Grapel	Slightly lightens
SP-215	Speckled Tuxedo	No change
SP-216	Speckled Cotton Tail	No change
SP-223	Speckled Jack O'Lantern	Slightly lightens
SP-226	Speckled Green Thumb	No change
SP-227	Speckled Sour Apple	Slightly lightens
SP-231	Speckled The Blues	Slightly lightens
SP-237	Speckled Ivory Tower	Slightly lightens
SP-241	Speckled Brown Cow	Lightens to med. brown
SP-245	Speckled My Blue Heaven	Slightly lightens
SP-253	Speckled Purple Haze	Turns medium blue
SP-254	Speckled Vanilla Dip	No change
SP-260	Speckled Silver Lining	No change
SP-270	Speckled Pink-A-Dot	Color nearly fades away
SP-274	Speckled Hot Tamale	No change
SP-275	Speckled Orange-A-Peel	No change
SP-277	Speckled Glo-Worm	No change

#### **Foundations®**

SP-288 Speckled Tu Tu Tango

FN-001	White	No change
FN-002	Yellow	Slightly lightens
FN-003	Orange	No change
FN-004	Red	No change
FN-005	Pink	Slightly lightens
FN-006	Blue	No change
FN-007	Green	Slightly lightens
FN-008	Brown	No change
FN-009	Black	No change
FN-010	Tree Green	No change
FN-011	Light Blue	No change
FN-012	Lavender	Lightens
FN-013	Light yellow	No change
FN-014	Antique White	Slightly lightens
FN-015	Brick Red	Lightens to medium red
FN-016	Harvest Orange	Slightly lightens
FN-017	Purple	Lightens to medium blue

Slightly darkens

FN-018	Bright Blue	Slightly lightens
FN-019	Dark Blue	Lightens to cobalt blue
FN-020	Medium Green	Slightly darkens
FN-021	Olive Green	Slightly darkens
FN-022	Tan	No change
FN-023	Cinnamon	Slightly darkens
FN-024	Gray	No change
FN-025	Raspberry Whip	Fades to light lavender
FN-026	Salmon Mousse	Lightens
FN-027	Glade Green	Slightly lightens
FN-028	Wisteria Purple	Fades to light purple
FN-029	Rich Chocolate	Lightens to FN-023 Cinnamon
FN-031	Corn Flower Blue	No change
FN-032	Canton Jade	No change
FN-033	Mediterranean Teal	No change
FN-034	Big Sky Blue	Slightly lightens
FN-035	Deep Red	No change
FN-036	Grape	Slightly lightens
FN-037	Chartreuse	Slightly lightens
FN-038	Sand	Slightly lightens
FN-039	Light Gray	Lightens
FN-040	Pumpkin	Slightly lightens
FN-041	Medium Blue	No change
FN-042	Teal Blue	No change
FN-043	Bright Jade	Slightly lightens
FN-044	Yellow Orange	Slightly lightens
FN-045	Taupe	Slightly lightens
FN-046	Sage	No change
FN-047	Light Pink	No change
FN-048	Bright Pink	Color nearly fades away
FN-049	Flamingo	No change
FN-050	Coral	No change
FN-051	Strawberry	No change

# Foundations® Sheer

FN-052 Tangerine

FN-054 Pistachio

FN-201 Golden Clear

FN-053 Mint

FN-202 Yadro

FN-203	Dry Champagne	Turns clear grayish-green
FN-204	Mudpuddle Brown	Turns clear olive green
FN-205	Saddle Tan	Turns tan clear
FN-206	Lemon Ice	Fades to clear
FN-207	Orange Slice	Burns out to a dull pink
FN-208	Crystal Coral	Fades to clear
FN-209	Floral Pink	Fades to clear
FN-211	Sheer Blue	Lightens
FN-212	Blue Diamond	Lightens
FN-213	Saffire Blue	Lightens
FN-214	Pastel Jade	Fades to slight green, Pits on every coat
FN-216	Sea Glass	Fades to clear
FN-220	Sooty Grey	Fades to faint smokey green
FN-221	Milk Glass	Fades to clear
FN-222	Indigo	Turns to a cobalt blue
FN-223	Amethyst	Light blue
FN-224	Key Lime	Fades to clear
FN-225	Watermelon	Fades to light coral
FN-226	Squash Blossom	Slightly lightens
FN-227	Celery	Fades to clear
FN-228	Slate Gray	Turns bluish-sage
FN-229	Iced Mocha	Fades to light olive green
FN-230	Рорру	Turns light milky coral

No change

No change

No change

No change

Fades to a clear pale green

#### Foundations® Matte (all turn to a gloss finish)

Turns sage

FN-301	Marshmallow White	Slightly dulls
FN-302	Ivory Cream	Green tint
FN-304	Black Velvet	No change
FN-305	Milk Chocolate	Slightly lighten
FN-306	Pumpkin Tart	No change

FN-231 Clearly Jade

Guide continued on following page

# **Mid-Range Firing Guide**

	rglazes		EL-135	Rare Earth	Turns muddy brown	CG-965	Mocha Marble	Base glaze turns transparent olive green -
UG-1	Kings Blue	Slightly darkens	EL-136	Lapis Lagoon	Turns transparent forrest green			Crystals fade
UG-2	Sea Blue	Slightly lightens	EL-137	Black Adventurine	Turns dark brown w/ burnished cascading	CG-966	Tiger Lilly	Base glaze fades/Crystals fade
UG-3	Baby Blue	Slightly darkens	FN-215	Aztec Jade	Lightens to a yellowish-green	CG-967	Green Agate	Base glaze fades w/ light blue cascades -
UG-10	Crimson	Lightens to UG-92 Lilac	FN-217	Evergreen Fir	Turns a mottled brown/green	66.060	D	Crystals fade
UG-19	Electra Blue	Darkens to a teal	FN-218	Green Sapphire	Darkens to forest green	CG-968	Peppermint Twist	Base glazes fades to white - Crystals fade
UG-21	Leaf Green	Darkens to a light forest green	FN-219	Lustre Green	Turns olive green	CG-969	Floral Fantasy	Base glazes turns to violet w/ purple and
UG-22 UG-30	Spring Green Sand	Darkens to a pea green	EL-138 EL-139	Desert Canyon Nectar	Darkens to a deep brown	CC 070	Macquarada	blue float
UG-30	Chocolate	Lightens Lightens to a teddy bear brown	El-140	Toasted Almond	Slightly lightens Lightens to a creamy white	CG-970 CG-971	Masquerade Purple Cosmos	Base glaze no change - Crystals fade & cascade Base glaze turns transparent violet - Crystals
UG-32	Cocoa	Becomes milky and slightly matte	EL-141	Aged Bronze	Brown lightens w/mottled tan	CU-3/ I	i uipie cosiiios	turn brown
UG-34	Chestnut Brown	No change	EL-142	Grass	Slightly darken with blue mottling	CG-972	Dragon's Breath	Base glaze turns brown/olive gold - Crystals fade
UG-46	Bright Yellow	No change	EL-143	Cactus Flower	Turns to amber with blue & green pooling	CG-973	Alligator	Base glaze turns dark green and glossy -
UG-50	Jet Black	No change			in texture		9	Crystals fade
UG-51	China White	No change	EL-144	Dark Amethyst	Turns to dark olive green with blue pooling	CG-974	Bloomin' Blue	Base glaze turns to olive w/ blue cascading -
UG-53	Silver Grey	Blues			in texture			Crystals fade
UG-57	Spice Brown	Slightly dulls	EL-145	Ginger Root	Turns to amber with blue and green pooling	CG-975	Sky Diamonds	Base glaze no change - Crystals turn green
UG-58	Harvest Gold	Slightly brightens			in texture	CG-977	Ink Spots	Base glaze no change - Crystals bleed
UG-67	lvory	No change	EL-146	Rain Cloud	Turns beige with gray mottling	CG-978	Arctic Splash	White crystals fade
UG-68	Apple Green	Fades to mint	EL-147	Creek Bed	Turns olive green with blue pooling in texture	CG-979	Meadows	Color fades
UG-72	Wedgewood Blue	Slightly darkens				CG-980	Coral Puff	Color fades
UG-82	Tucson Turquoise	Slightly darkens		ents™ Chunkies		CG-981	Fruity Freckles	Color lightens – Crystals fade
UG-85	Orange Sorbet	Slightly darkens	EL-204	Glowing Embers	Base glaze turns caramel – Crystals shrink turn	CG-982	Mixed Melon	Base glaze and crystals fade
UG-87	Regal Purple	Turns grape purple/Slightly darkens	EL 20E	la da Dahibia	dark brown	CG-983	Koi Pond	Blue Darkens, orange and yellow crystals fade
UG-90 UG-91	Green Mist True Teal	Darkens to a spearmint green Turns a teal blue	EL-205	Jade Pebble	Base glaze turns gold - Crystals turn gray-brown & move	CG-984 CG-985	Lady Bug Monet's Pond	No change
UG-91	Lilac	Dulls	EL-207	Gold Mine	Base glaze turns jade w/ burnt orange chunks -	CG-900	Monera Lour	Base glaze turns grayish-blue; green crystal fades
UG-93	Wild Violet	Deepens to a blue-purple	LL ZU/	dold Millic	Crystals turn green	CG-986	Smoke & Fire	Base glaze turns blue-green; all but red
UG-94	Pansy Purple	Deepens to a dark blue	EL-208	Moss Creek	Base glaze turns rust red w/ olive cascade/	CG 700	SHOKE & FIRE	crystal fade
UG-97	Bright Blue	Deepens to a medium blue	LL 200	moss creek	Crystals fade	CG-987	Tree Frog	Base glaze darkens – Crystals fade
	Terra Cotta	Lightens to a basketball brown	EL-209	Night Sky	Turns a dark muddy brown/Crystals fade	CG-988	Fireflies	Base glaze turns blue-green; all but yellow
UG-146	Pink Pink	Slightly darkens						crystal fade
UG-198	Dark Grey	Lightens to a taupe	Potte	ry Cascade		CG-989	Fruit Punch	Base glaze lightens - Crystals disappear
UG-203	Squash	Slightly lightens		Clear Cascade	Clear with a slight tint of light blue	CG-990	Starry Night	Base glaze darkens - yellow crystal remains
UG-204	-	No change	PC-602	White Cascade	Clear with white float	CG-991	Mountain Moss	Base glaze fades to pale green
	Fire Engine Red	Slightly darkens		C TM		CG-992	Mint Chip	Green darkens; black and brown specks flow.
	Flame Red	Darkens to UG-208 Dragon Red	-	e Gems™	Turns and item because of Countries to an	CG-993	Lavender Sprigs Field & Flowers	Purple changes to a golden and cream color Green darkens; black and brown specks flow.
UG-208 UG-209	-	Slightly darkens Color deepens	CG-707	Woodland Fantasy	Turns medium brown w/ Crystals turning to an olive green	CG-994 CG-995	Foggy Mist	Fades to yellow and white with gray specks.
	Forest Green	Slightly darkens	CG-713	Peacock Green	Turns olive green – Crystals fade	CG-996	Spring Rain	Fades to a light yellow and blue
	Cinnamon	Lightens to a brick red	CG-716	Pagoda Green	Turns gold brown - Crystals orange with	S-2701	Peacock Eyes	Crystals fade and cascade
00 213	cimanion	Eightens to a sherred	20 7 10	ragoua areen	blue/purple halo	S-2702	Northern Lights	Base glaze fades - Crystals fade and cascade
Eleme	ents™		CG-717	Pistachio	Turns mint green with faded crystals	S-2703	Berryberry Pie	Base glaze fade - Crystals turn green & specks
EL-101	Oyster Shell	Turns creamy mint green	CG-718	Blue Caprice	Base glaze lightens and crystals flow together			cascade
EL-103	Sea Spray	Turns a milky white/light jade	CG-722	Seawind	Crystals flow and slightly fade	S-2704	Plum Jelly	Turns blue - Crystals disappear, blue specks
EL-106	Tidal Pool	Mottled milky jade w/ brown chunks	CG-750	Noel	Crystals fade and run			remain & cascade
EL-107	Amber Ash	Turns speckled varigated gold/blue	CG-753	Sassy Orange	Crystals fade and run	S-2708	Oriental Carmel	Base glaze lightens - Crystals fade and cascade
EL-110	Mudslide	Turns dirty dijon w/ dark brown breaking	CG-756	Firecracker	Base glaze boils - Crystals fade	S-2709	Cappuccino Mint	Base glaze lightens to golden brown -
EL-111	Ruby Creek	Mottled caramel with dark brown chunk	CG-772	Sand Petal	Base glaze glosses and boils - Crystals remain			Green crystals fade
EL-112	Tornado Sky	Turns gold-brown w/ dark brown specks, Opaque	CC 770	Dis de Ossel	and expand	S-2711	Tahiti Grape	Base glaze lightens - Crystals turn gold & specks
EL-113	Spanish Moss	Turns dark olive cascade – Breaks w/ brunt	CG-779	Black Opal	Base glaze boils - Crystals lose shape and fade	C 2712	Managan Casa	remain
EI 117	Waterfall	orange accent Turns burnt orange w/ olive cascade	CG-780 CG-783	Mystic Jade Strawberry Sundae	Base glaze fades - Crystals turn gold and move Base glaze turns orkid - Crystals turn	S-2712	Monsoon Seas	Base glaze darkens w/ greenish hue-Crystals turn blue-green
EL-117 EL-118	Blue Grotto	Turns dark brown	(0-/03	Strawberry Suridae	seafoam green	S-2714	Herb Garden	Base glaze fades – Crystals fade & cascade
EL-119	Burnished Steel	Turns mirror black w/ hints of dull frost	CG-785	Royal Fantasy	Turns blue w/ purple mottling-Crystals	S-2715	Spotted Kiwi	Base glaze no change - Crystals cascade
EL-120	Black Ice	Slight change with iridescent finish	CG 705	nojurrantasy	disappear	5 27 15	Spotted tivi	into glaze
EL-121	Copper Adventurine	Turns dark brown w/ copper float-	CG-786	Obsidian	No change to base glaze – Crystals fades and	S-2716	Celestial Blue	Base glaze no change - Crystals cascade
		Sparkles remain			turn blue			into glaze
EL-122	Malachite	Turns glossy sage	CG-788	Dutch Enamelware	No change to base glaze - Crystals fade	S-2718	Cosmic Black	Base glaze lightens to cream clear -
EL-123	Patina	Turns glossy rose w/ seafoam green frosting	CG-795	Yadro Print	Base glaze turns to transparent olive green -			Crystals turn blue-green
EL-124	Stormy Blue	Turns beige w/ blue frost			Crystals fades	S-2723	Grape Divine	Base glaze lightens - Crystals turn yellow
EL-125	Sahara Sands	Mottled olive/brown with milky float	CG-798	Black Iris	Base glaze no change and boils - Crystals	S-2724	Lotus Blossom	Base glaze lightens - Crystals darken
EL-127	Rose Granite	Deep amber with gold-where heavier pink			turn white	S-2725	Safari	Base glaze turns olive green - Crystals move
		and purple hues show	CG-954	Wildfire	Base glaze no change - Crystals fade	S-2726	Cheetah	Base glaze no change - Crystals cascade
EL-128	Wheat	Turns dijon w/ beige float	CG-958	Lagoon Blue	Base glaze no change - Crystals fade	S-2727	Poppy Fields	Base glaze no change - Crystals cascade
EL-129	Slate	Turns dark brown w/ lighter brown and blue cascading	CG-961	Evergreen	Color darkens - Crystals fades and cascades,	S-2729	Citrus Splash	Base glaze no change - Crystals lighten
EL-130	Sea Green Turtle Shell	Turns olive green w/ blue-green mottling Turns olive green w/ blue-green mottling	(6,062	Rlug Azura	Semi-Transparent Color fades and turns mottled blue/jade-	Charl	ta-Clear	
EL-131 EL-132	Rust Red	Turns olive green w/ blue-green mottling  Turns chestnut brown	CG-962	Blue Azure	Crystals turn golden		Star Dust	Specks turn brown and begin to flow
EL-133	Autumn	Turns chestnut brown w/ gold cascading	CG-963	Lemon Lime	Color remains - Crystals fade		Celebration	Specks begin to flow
EL-134	Mirror Blue	No change	CG-964	Kaleidoscope	Color fades - Crystals fade			
				-				

# **Art Materials Safety Laws & Regulations**

Legislation relating to art materials safety began with the initial passage of the **Federal Hazardous Substances Act (FHSA)** in 1960 which required products containing acute health hazards to display mandatory warnings on their labels. FHSA was amended in 1988 by the **Labeling of Hazardous Art Materials Act (LHAMA)**. LHAMA established that art materials sold in the U. S. must also be evaluated by a qualified toxicologist for chronic toxicity according to the chronic hazard labeling standard, ASTM D 4236.

The Consumer Product Safety Improvement Act of 2008 (CPSIA) created the requirement that a General Conformity Certificate (GCC) must be prepared for products "primarily intended" for use by children (now federally defined as age 12 and under). This certificate documents that the product has been tested and meets appropriate standards. Certificates of Compliance are available at www.maycocolors.com

The primary U.S. governmental agency responsible for creating regulations for the enforcement of these laws is the Consumer Product Safety Commission (CPSC).

As the Globally Harmonized System (GHS) of classification and labeling of chemicals becomes adopted in the U.S. and around the world, laws and regulations can be expected to change. As of 2014, the only U.S. regulations that have been impacted by GHS are those administered by OSHA; specifically the replacement of MSDS with SDS and the new labeling requirements for industrial packaging.

#### **ASTM D 4236**

This is the Standard Practice for Labeling Art Materials for Chronic Health Hazards. This standard was originally developed in 1983 and it describes the process for developing precautionary labels and the hazards warning that belong on a label. When you see a symbol and/or statement on a product label that states: "Conforms to ASTM D 4236" this means:

- 1. that an independent toxicologist has reviewed and evaluated art material product formulations
- 2. that current, generally accepted scientific and medical knowledge was consulted to assess formula components
- 3. that a report of the findings was submitted to the manufacturer indicating what, in any, hazards warning must be placed on a product label.
- 4. products that do not contain any hazardous materials may then be marketed as non-toxic.

#### Art & Creative Materials Institute (ACMI)

ACMI is an international association of over 220 arts, craft and creative material manufacturers which seeks to promote safety in art and creative products through its certification program. Mayco joined ACMI in 2013, granting us the privilege to use ACMI's "AP" seal on approved product labels.

As our products are in the process of being re-evaluated by ACMI toxicologists you may see the following symbols used to indicate an individual product's safety classification:







The AP and Non-Toxic seals are equivalent – both signify Non-Toxic products. CL (Caution Label) signifies products for which there are health caution warnings on the label.

#### **Food Safe Surfaces**

A food safe surface is both a regulatory determination and a practical matter. First the legal: the Food & Drug Administration (FDA) enforces a guideline that measures the amount of lead and/or cadmium that leaches out of a glaze (ASTM method C738: Lead and Cadmium Extracted From Glazed Ceramic Surfaces). If the measurement is below the threshold the glaze can be marketed as "Food Safe." ALL Mayco glazes meet FDA guidelines and are food safe.

The practical: many Mayco glazes are designed to create surfaces textures, such as our crackle and crystal glazes. These textured surfaces can trap food and lead to bacterial growth. Our company philosophy, consistent with our views on product safety, is to avoid using textural glazes for food surface containers. Therefore we voluntarily add the following phrase to textural glazes:


"May not be suitable for dinnerware due to the fired surface characteristics which can make the surface difficult to properly clean."


Please Note: Due to potential contamination during studio application, handling and firing we cannot guarantee your fired results will be food safe. If you use Mayco glazes on products that you intend to resell, you are required to provide test results to your customers. Please consult the CPSC website for updates to testing requirements as fuller implementation of the new laws unfold.

#### Safety Data Sheets (SDS)

GHS now mandates a 16-part Safety Data Sheet (SDS), which replaces MSDS sheets. While symbols and some terminology have changed, the essential information from MSDS to SDS remains the same for our products. Available at www.maycocolors.com











CAT-27E

Mayco Colors Coloramics, LLC 4077 Weaver Court South Hilliard, OH 43026

614-876-1171 www.maycocolors.com

